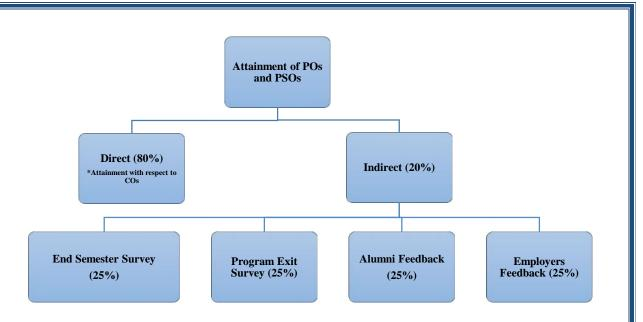


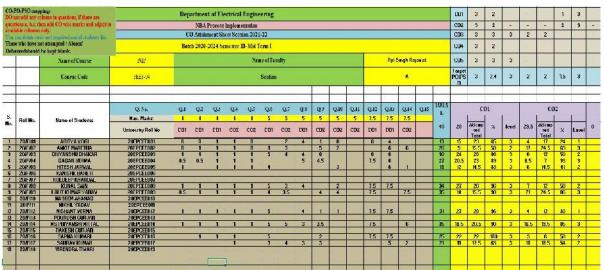
CO Attainment Process



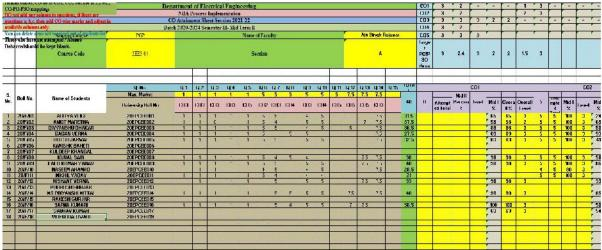
PO / PSO Attainment

Assessment Tools Used:

- I Mid Term
- II Mid Term
- Class Test
- OBT
- Quiz
- RTU
- End Semester Survey
- Program Exit Survey
- Alumni Feedback
- Employers Feedback



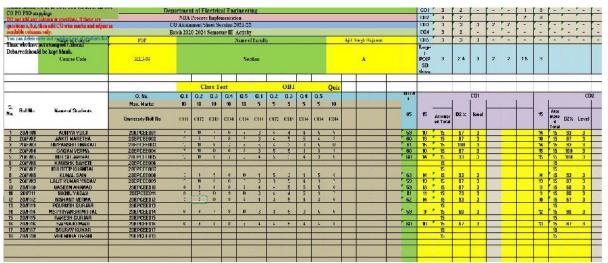
CO Attainment: PGP (3EE3-04), I-Mid Term, III Sem, EE, Session 2021-22 (Batch 2020-24)



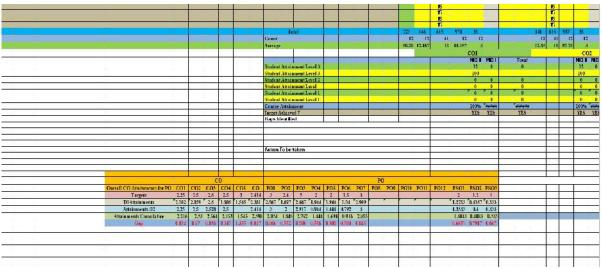
CO Attainment: PGP (3EE3-04), II-Mid Term, III Sem, EE, Session 2021-22 (Batch 2020-24)



CO Attainment: PGP (3EE3-04), RTU, III Sem, EE, Session 2021-22 (Batch 2020-24)



CO Attainment: PGP (3EE3-04), D2, III Sem, EE, Session 2021-22 (Batch 2020-24)



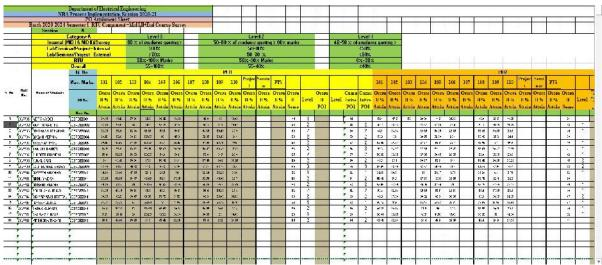
CO Attainment: PGP (3EE3-04), D2 analysis, III Sem, EE, Session 2021-22 (Batch 2020-24)

		Depar	tment of Electrical Enginee	sou.			CO1	3	2										1 2%
		N7	A Process Implementation	9			CO		,		18	-	2	A	1/2	10.	2 8	35. 3	- 22
		CHA	tsinment Skeet Session 20	11-22			004	. 0	9	0	2	E			-			-	-
_		Barok	2020 2024 Scanester III On	erall			12.14	8	2			1	11	110			6 8 3		
		Yame of Course	PGP.	Name of Faculty	0	Q:SuprEdwar	LUS	3	3	3	8 8				(C)	-			
		Course Code	3EE3 41	Sertica			Targer PU/#80	3	24	3	2	5	1.5						
			Category-A	ļ	_		Level 3	est:				L		and 2	_				
			Internal			GB 2 of	daded sprin	ing will make				19-	M Enlatedre	to getting a	Silk make				_
		-	RTU			9	SUR-TURE B				1			starM SU			- 1		
			Overall				95-10f6	•						S-Life .					
			Q. Ho. Max Natis		χ.									,	3i	POH reconso	End 3em		
1. No.	Pall Na	Rase of Students	University Hell Me.	HTU Dicial CO t	Level	Mult. (WS)	Lerd	Mid II (III2)	Lord	nsatial	Lerd	Combaire En 1 (Mr2)	Constating Eff Level	Oresall Port Mid Trim I Utilife:	Ornali PRI Attainment	MA STEWN	1 A4+17£	Overall PRI Arrahaman 2	Lend
			Rey. No.		-			10.		100		10.00		VL11E					
1	PREMI	ARRYA YRM	SIMPLEMENT	(3.28)	3	47	2	7	2	10	3	æ	а		10	m	6	50.0	3
2	SIMPARE	WHII WHIFTH	SIFEREFERS	*	. 3	- 64	3	64	3			0	8	67	750	() (E-)		:::t	3
1	PINITARE	RIVYAMBIII BIIAKAR	PATRICTORNS (I)	n	T	(0)	2	e e	3	**	- 2	-1	. 1	60	ra	-1		96	
4	2001204	SAGRE VERMA	STERCEFOR	- 35	3	±1	3		3		3	362	Я	×	ы	D		- 9	3
5	BUTMS	HITCHI JARWAL	BODF CE DE 05):	7	(e	- 0	1/2	3.	· *	. 28	"	1	162	u	01	ć	::0	1
•	AMPADA	KANISHK BANETI	SOMECHERON		100		\$				8	2 ~ 1						377.57.83	- 100
1	ENT/N1	KULDCOF KRAMDAL	BODFCCD007			N				60					8		6		
4	anran	KUMAL SAIM	SORBCEROS	22	3	, F		J. 1	3	*		45	1	7	"			15.2	1
1	2NFIR4	LAUT KUMAN YADAY	SIEFCEEIOD	35	3	*		7	4	69	9	82	8	**	")	E	8	604	1
18	20/8/200	MASSEM AHAMAD	AMPRETATIO	- 59	3)		rs .	3	63	3				T.	15		17	1
II	2011111	MEHE IAUAY	SHERCEPH 2002		3	20	989	155		3		1226			35	**		St of	3
12	28/8/12	MISHAUT YPRMA	100000000000000000000000000000000000000		3	-15	3	- 14	2	- 11	3	М		**	65			617	3
14	PARTIE PARTIE	ARI PERVAUSEI MITTAL	SUBSCIENTS SUBSCIENTS	n	3	on on	3	r m	3	10	3	n.	a	- 00	- 00	- 11	-	*25	3
D	201118	PACEST COPCOR	ZIEVELEVIS			4										4		1 1	$\overline{}$
16	PRATHS	SAPNA EI MARI	SIMPLIFATO	* "	- 3	T 70	- 82	m	3)		. 2	m	a		on .	or .	6	Mc	
BF .	avie itr	YAUHAY RUMAH	ZIMPERUIT			59	2	54	2					be		di la	6	59	3
10	ENTITO	VIRCUORA TIVARE	20EPCIE013						- 9						9	4		1 3	
717	200-1-200										6	8	8 8	-3			0	3	

CO Attainment: PGP (3EE3-04), Overall, III Sem, EE, Session 2021-22 (Batch 2020-24)

		1,034	36	730	31	853	36	861	36	866	29	781	837	962)	931
Overall Diassuse U	D Attainment	86.17	3.00	70.86	2.82	67.92	2.74	fU.88	3.00	84.50	3.00	71.09	69.75	80.77		£1.64
CDUN	r.	12	12	30	H	13	13	12	12	10	10	H.	12	12	0	13
Student Attainment Level 3			12		The same		10		LZ .							_
Student Altainment Level 3 % Student Altainment Level 2			MIN D		SI MMMR		20 573 0789		100		180	_				
Student Arcainment Lord 22			Ü		TI.BBB2		28.0 (1982)		Ů	- 0	Ü					
Student Attainment Level 1 Student Attainment Level 15			D		100		0		0		0			- 2	10	
Salate at attrainment Level 124	GAP ANALYSIS								00	-	u u					
CO Attainments	Overall CO	Gop														
Mid I Arcalmenanc	2.82	0.18			8					- 8			8		3	
Mid II Againment	2.77	0.23														
HTU L'amponanc	3.00	8.00			1 4					- 4					- 4	
D2 Attainments	3.00	0.00	-		1 3				_							
Overall CD Attainment	3.00	0.00														
Tangel	3	0.00			-					- 33			-		- 3	
Gap Identified	-															
asp accioned		-														
Action to be taken		+													-	
Action to be taken		+											-		- 8	
								-								
		1							_				L		_	_
	POI	PO1	PO3	PO4	POS	POG	P07	POR	PO9	POID	P011	POIS	PSO 1	PROS	PSO3	-
Classics PO Attriuments	2.818181818	1.527272727	Contract of			0 6363636 7	2.8181818			50	Sales and	Mark Street	1.27273	0.1		
Through Mid I											All I	Lake	127770	R 43330	n conno	
Through Mid I Through Mid II	7.016666667	1.0666000667	7.0666667	1:34444444	1.044444	1 444 4444	3			E.	253					
Through Mid I Through Mid I Through ATU Component	2.010686067	1.066666667 2.266666667	' 3	1.888888889	1.8888889	1 444 6444 1	.7			•		P	1.88889	0.6	0.5	100
Through Mid I Through Mid I Through ATU Component Through UZ		1.0666000667			1.8888889	1 444 4444	3 3					,	1.88889	0.5 U.4	0.5 0.33333	
Through Mid I Through Mid I Through ATU Component Through ATU Component Through UZ Overall PO attainments	2.010686067	1.066666667 2.266666667	' 3	1.888888889	1.8888889	1 444 6444 1	3 3					ř.				
Through Mid I Through Mid I Through ATM Component Through UZ Occasil PO attainments through CO	2 (160000007 3 4 m	1 066000007 2.26668667 2 2.03	2,9165667 2,916	1.88888889 U.994449444	1.944444 1.888889 1.444444	1 444 6444 ' L 6166667 ' U. 7916667 '	3.08					-	1,35333	11.4	0.83333 4.33	
Through Mid I Through Mid II Through ATU Component Through UZ Orceal PO attainments	7 (MARITANA) 7 3	1 066666667 2 266666667 2	* 3 *2.9166667	1.888888889 U.544444444	1.8888889 1.4494444	1 444 6444 L 6166667 U. 7916667	2.00					•	1.35333	U.4	0.33333	

CO Attainment: PGP (3EE3-04), Overall analysis, III Sem, EE, Session 2021-22 (Batch 2020-24)



PO / PSO Attainment: B.Tech. (Electrical Engineering), Session 2021-22 (Batch 2020-24) (till I sem)

- 4		· Common	-	-	· Carrie	1	-	100			-			Name .			-						_	_									_	-
	Total				830						412		0	0		33	0					981				171				112	0	0	0	834
2	Count				78		18	U	18				U	U		18	U	U	18	18		18	1	18	18	18	- 11	18		18	U	U		18
45 300	Autorago	73.2	50	84.4	49.5	45.8	52.4		51.8	51.1	22.9		9		51.1	1.83	1		51.1	1.83	54.5	53.4	56	25.1	46.3	26.2	11	51B	25.8	22.9				38.6
Attamment Level									-			100				-	100																	
2 Comt		16	- 1	- 10	9	3	ער	-	U	0	U	u	0	B	0		0				- 10	8	4		E	U	U	0.	U		300	-	Ð	U
Attanment Level 3%		88 89	3R #3	23 23	44	18.87	FB File		0.00	0.00	0.00				n m				nan		5556	41 44	ING NO		22.22	D dn		0.00	0.00	8.08				0 N
Attamment Level 2 Count		18	19	p _i	-	16	10	1	13	E	u	u	U	Ü	н		u		11		10	Bi .	1		16	U	U	164	u			300	U	2
Attenment Level 2%		MID #0	36.44	18 23	21 11	E 33	94 44		79.99	88.67	0.00		100	1000	77.78				27 7B		36 44	18 23	100 00		R2 33	0.00		79.29	0.00	# AB	Color			M B
Attenment Level		U	1	2	3	,	1		6	· E	п	Ü	0	U	4		U				100	2	U	12	2	18	U	6		78			U	-
Attenment Level		0.00	0.08	6 H	017	0.17	B 08	-	0.28	0.23	# db		100		0.79				N 99		0.88	6 H	6 10	100	0 17	178		0.28	# an	100				0 %
Attainment (995)usents getting (over 2)		88.89	38.49	43.33	4.4	16,67	59.56		0.00	0.00	0.04				0.00				0.00		55.56	44	104.00	0.00	33.33	0.00		0.00	0.04	4.00				0.00
Larget Aphrened		YES	ND	YES	NO	1003	MO	YES	ND	ND	NO	YES	YES	YES	ND		YES	- 8	NO		ND	NO	YES	993	NO	ND	YES	ND	NO	MC	YES	YES	YES	NE
POIPSO	PD1	POZ	PO3	P04	P05	PD6	PD7	POB	POS	PO10	PO11	PØ12	P901	PSD2	P303		(3) (6)	- /8	- 18			_			55	8 9			- 8	- 3			3	
Targets SEM I	135	150			- >	2	2	2	19.	150		2	199																					
Mid Turn II	0.93	0.55			2.33	1.00	179	0.89	7.66	110		11.902	0.69		0.33		0 0	- 3	- 19						3	97 - 59			- 0	- 3		-	1	
Attainments Mid Lenn I	1.12	0.62				100	100	1.21	1000			2000	0.70		0.33																			
Attainments End Course	1000000	-		-	1000000		-	-	-		_	-	20000		VIOLENCE		85 - 83	-		\vdash		_	_				_		- 6	-	-	1	3	_
Surrey	182	150				MANAGES	ALOCA SAL	163	20000000	2000		1000	0.62		0.57																			
IIIU Attainments	127	U. 15						122					0.72		0.33		(a) (b)	- 89	13							(a) (b)			- 6	8			4	
Oeorall	1.13	0.61						< F to 2					0.82		D. 39	1	100	- 1							15	39 97							1	
SEM Gap		0.35			8.56	9.76		0.93				8.93	1,26		0.61				1.0															
Service Servic								Maggin				-					0 6	78								8 8			1 1				8	
	P01	P02	PO3	P04	P05	PD6	PD7	POB	POS	PO10	PO11	PI012	P501	PSD2	P303																			
107.1	1			1 1		10 5	- 2	3									()	V	- 8						97	2 (8							-	
101.2	2	1				100						-						- 1	1															
101.3	- 8	5000		17	_	6 8	- 3							100	-		100	- 7	100	_				9		2 0			- 2	-				
1014		1 5				800	9	1				1		6			St. 17	- 8							8	\$ Q								
101.5		2 -									000				200							10								_				
ר.5טר						1/2 1/2							1	2			3 1	- V							92	2 0			- 3	- 8				
102.2	2					100	- 3						2				100																	
102.3	ž	18000		-		0. 3	1 2					1	1				200	- 2	- 4		-	-				4 8								
102 4		5				8 9		- 2				8	3	10			(8 3)	- 23	- 8						25	3 8							9	
102.5					-	- 2				2					25	-																		
703.7						16	1	2		4				10			17 10	X	- 8						27	3-0			- 3	3			ģ.	
105.2			1.0			2	- 3	22.00				Sec.	10	100	-		2 5		-							7 7			-					
103.3						33	100					100	10							1				I		1				ı		I		

PO / PSO Attainment: Analysis, B.Tech. (Electrical Engineering), Session 2021-22 (Batch 2020-24) (till I sem)

		Departme					0												-																		_
	NBA	Process I				on 202	9.21																														_
		P) Atrat	ment !	Sheet										2			8	Š.	8									8 3	- 8	1	- 3				V.	Т
Ba	tch 2020-2024 S	emester I	-RIU	ompor	ocut+h	tid LIH	End Co	ourse S	uricy																												Т
	Seaton	8	7	75		4	1200		1111					1000															S. 12								1
ģ.		sterposy A					rel 3							rel Z			~	5			Lerel 1			į.													
	Internal IM				68 %		enks ge	(ting)			50 60	% of a		getting	1 60%	morks			40	W % of		ts getli	ing)														
	- I ald Chemin					3.0								- Office							(70)X																
	Lab/Senin	HTU	- Esten	ral		37 Dr. 10	002 Dos Mari	100				-		70-2 02 Mark			-				<50% %-30%																
-		Uverall		-	3	55		10		-		_		4UM	<u> </u>	_					(40%	_	-	-									_				+
_		ПМ			_	30			_		P	O1	30	Turk				-			110%			_			_	_	_	Pi	12						÷
	3	Market	201	360	203	204	205	205	267	268	209	210	Projec	5 emin	PTS							201	262	263	204	205	205	207	208	109	-	Projec	Semi	PTS			T
		manks	A				-	20.00	_	_	75	_	- 6	Overs	_	Overs		Orace	-		_			_			-	400				-	mir		Overs	_	4
									Осени					II.	OFFICE	II.		11		Симп				Overs				Cherr	Oters	Осега	OFFEE	Others	Overs	Очега	TI		1
K	House of Perlane		11.%	11%	11%	11%	11.5%	11%	11%	E'%	H %	11%	11%	F	11%	Seme		POI		latine	Camu	11.42	11.29	11%	11 %	11%	11%	H%	11.94	H#	11.5	H %	UN	11%	Seme		1
H		equ.	Atmin	Attain	Attain	Attain	Attain	Attri	Attain	Attain	Attain	Attein	Attein	tor	Attnin	ster	Level		Level	PO1	lative	Attain	Attain	Attain	Attein	Attein	Attein	Attein	Attain	Attain	Attnin	Attoin	Atmin	Atmin		Level	1
		- Commi	mant.	men!	ment	ment	ment	ment	ment	ment	ment	ment	ment	Cumu	шаці	Cuma		Lathe	24141	56	POL	ment	ment	ment	ment	ment	ment	ment	ment	ment					Cumm	-	1
			RIU	RIU	RIU	RIU	RTU	RIU	RIU	RTU	RTU	RTU	RIU	100000	RIU	Lative		lill		Altain	Level	RIU	RTU	RTU	RTU	RIU	RTU	RIU	m	RTU	RTU	RIU	RIU	RIU	3000		ı
			Plua	Plus	Pinz	Pinz	Pine	Plus	Plus	Plus	Plus	Plus	Plue	Latine	Plac	PO1		Provin		ment		Plut	Plus	Plus	Plus	Plue	Plus	Pluc	Pluo	Pluo	Pluc	Plus	Plus	Plus	DO2		П
	. 3	leads.								8 W		- 9			- 1	200	Same	PICILI	100	9 1	-00					5		9 11							PALE	Sec.	T
કારન	/enwee	Seprence of		33.5	**	***	n,	24		750	341	40.9					2	×	1		2	ou.	**	*	+3+	28.0	111	1.11	1.4	1476	971				- 42	2	T
2:56		School-Co.	925	***	K4	61	**	22	10	54	462	die:	1		1 1	12	2	+	2	-	2	*17	Fire	11		FNF	-Lif	6.6	124	92/7	2457				12	- 2	4
ine		SHEET OF STREET	:3.35	24	>2	ac	25	71	71,0	*	XX:	51.51		_		Э	2		2	42	ż	•07	4.5	*	532	(4.3	100	:40	O.:	57.67	5363	\vdash	\vdash	\vdash	ъ	- 12	4
* *** BC		4-113-113	345	-175	PI	20	2.00		**	re	412	CA:		_	- 3		2	2.	1	н	5	-45	915	*	55.6 60.01	2.15	6.1	3.55	0.0	13.65	2347	-	-		14		4
200		and a	160	# P	2015	911	*-	277	- CA	457	4.74	6.6		_		4	2	5.	2	,	2	-13	91.	э.	4.41 4.11	1.7	244	*3.6	671	+3.15	2127	-	-	-	r ·		+
		Street, et	ik E	27.6	NS	1.51	2%	23.7	7.5	-	FRE	F-Ai		ı		12	2		3		3	His	113	3	111	CLIF	12/	11.42	*265	13.67	2722				14	19	1
ine.		terrories	20	5	44	28	>2		2:0	**	542	510	- 1		- 2		2	>	2	' >	2	HE3	4:2	è	20	11.3	*:5:	2:5	*0.00	() e	33.1		-		14	3	1
		4-112-84	13.15	55.58	41	21-	3.35	224	74		Set.	91			3	.9		59	1	- 19	2	22.20	*:1	-1	934	30	100	*1.07	15.8	8.0	25				14	1	1
2550		estation.	4.4		20	47	90	30	.4	K.	5%	75.6				-1	1	4	1		1	**	417	*11		-4:4	244		F3 -4	un	**				14	1	T
2354		Strotter.	in.E	62	71	R)	+3	8	43	**	45/	FIN			2	i\$	2	>	2		2	*17	Fix	-1	F25	EE.IF	525	4127	-157	17.1	23.62	-	1		:#	્ર	4
2:52		>:100:48	2.4	17.2	200	HF	##		-1.5	97	F22	FIN		\vdash		12	2	2	2	-	2	*17	44	٠,	F22	1+2	567	923	-u	12.52	ist	₩.	—	\vdash	0	12	4
100 5		beregiet.	16.5	E	T.C	1000	24	967	31.4	50.4	200	3121				3	1	2	2	>	- 1	20	2	•	12.5	58.5	204	:30	161	4527	**	-	-	-		1	+
2000		4-113-EM	17	1.41	55.59	40	41	LIL		100	8.71	()2				.9		55	1	94	4	91.09	111	٠.	11.5	38.5	-1.2	441	14.5	19.1	ts!	\vdash	\vdash	\vdash	14	1	+
5.00		STOC+	ikir	-	21-		10:15		1.1	*167	FRE	-		ı .		15	1		3		- 2	47	113	:	Pi2i	1.1	-04	12	-1*	12.67	20					3	1
an r		STOCION .	12.15	11.05	**	1020	310	24	××	12	273	415				35	1	-	1	2	1	11.5	30.7	*	224	27.7	760	3127	72	43,47	181	-	-	\vdash	5	1	+

PO / PSO Attainment: B.Tech. (Electrical Engineering), Session 2021-22 (Batch 2020-24) (till II sem)

	Intel		829	11989	265	H41	41-25	THRT	1278	AK1	807	.H.	11	II.	915	35	9211	33	HIR	33	1421	375	1251	H91	966	135-66	THIRT	12.28	TIAL	4413	_ 11	- 11	- 10	30085	43
	Count	18		18	18	18	18	17	17	17	17	0	0	0	18	18	18	18	18	18	18	18	16	18	18	18	17	17	17	17	0	0	0	18	13
	Аонтиде	56.0	46 1	BU U	40	46.7	25.9	63.6	75.2	45.0	474		10000		SOL	1.94	511	1 11	201	100	70.3	54.2	70.2	49.5	50.7	77.5	63.6	65.2	COD ID	207		-	- 27.7	eu a	2.20
PAtarament	Accessor to the		- 270	464	100	120					ata		3745	300	1			11000			18.8	1	100	76				100	1	1000	770	9.0			
Level 3 Count		- 15	1	13	1	1	- 0	-	- 9	U	-	-	-U				U	_	- U		16	13	н	- 0	- 61	- FI	- 1		1		U	ų .	- 0	10	
Attainment Level 3 X		83,83	38.88	12.22	54.04	28.88	0.00	11.18	82.81	0.00	0.00				4.00		0.00		0.60		SESD	12.22	87.F4	14.14	7222	82.28	4LIB	52.84	41.11	8.08				85.86	
Paralament		_			_	_		_	_						-			_		_					_	_	_							_	_
Lovel 2 Gours		16	19	16	15	н	- 0	- 12	16				0	4	11		H		H		16	16	16		16		12	16	13	4	0	0	0	14	
Attainment			27.70	10000	22,000	22200			94.82	44.40	E2.04		-		77.24		77.78		77.78		500000	10000	100 00	84 84	40.40	26.44		88.50	1000000	200				72.78	
Level St.		40.45	17.18	04.09	03.03	77.74	0.04	10.27	34.62	4 Cit	25.24				77.44		(1.00		ra.rb		08.03	04.01	104.00	B1.31	40.47	14.44	F0035	34.11	18.67	200				74.70	
Attainment																																			
Level I Count		- 2	-	2	1	10.0	- 14	- 6	- 2	11		200	0	No.	4		-	_			2	2	2	9	- I	- 1	В	2	5	18	0	q	- 0	1000	_
(Mitarament Level 1%		0.11	B 22	0.18	0.17	£ 22	1.00	A 16	80	0.65	0.50				1 27		0.89		0.22		0.18	DH	0.13	0.17	4 H	0.00	0.15	10	0.29	186				0.22	
Attainment		1000	100				-																												
[28tadests		03033	38.03	62.22	38.08	31.81	0.04	41.10	5234	0.00	TUUD				8.09		U.PU		URU		00.00	0.2	B1.58	H.H	1222	00,20	41.15	5239	41.10	RUB				55,56	
getting level 3]																			200																
Rehituted		YES	nu.	YES	Mn.	NO	NO	NB	ND	ND	un	YF3	WF9	YF3	MIT	100	ND	1	ND		YES	YE3	YFS	NO	WES	YES	ND	un	un	MIT.	YFS	YF9	YFS	ND	
POPSO	POI	PO2	POS	PDH	PDS	PD6	P07	POB	POS	PO10	PDH	P012	P901	PSD1	P302	P303									_	_	_				00 0		_	_	_
STRIL Langets	1:0:	111			7		- 7	7	7 Ci	7		7	11	1	7						4	4	5					5		3-	3 8				
Mid Tormi	1.05	107			1.63		400	a 40	2.24	+ 70		4.00	0.37	0.00	0.00																				
Arcalmmener	1.00	Cur			1.63					0.000 to			3225cm	STORE										27							22 23				
Mid I Gaps	0.9	0.T3			0.37		0.37	8.81	0.51	0.T8		0.37	0.73	8.67	0.67						ě.	1	1						:	5	8 8				
Hid Twentl	1.12	103			1.33		144	2 15	188	1.79		148	0.65	11 72	1156						1														
Attamments	1000				10000				STEED ON	10000		596,00		1000	12 M					_			_					_	_			_			
Mid II Gaps	0.83	11.77			0.67		0.56	0.05	0.07	nm	-	0.05	0.45	0.20	H 30																-				
End Course	1.88	1.8			1.67		1.63	18	2.44	1.43		1.98	0.83	0.37	8.0													1							
Survey	0.07	0			0.33	-	0.27	0.22	0.31	0.63	-	6.04	0.97	0.13	0.2	-			-	_				-					_	-	-	\vdash			
Survey Gaps RTU	1.40	153		_	1.70		1.70		2.44				0.00			_	_	_	_	_	-	_	-	-			_	-	_	-	-	-	_	_	_
HID Geos	0.47	0.27			0.22				0.31			0.22	0.34		U.H																				
Sem II	1.26	1.43			17				2.39				0.81									-	17		_				_				_		_
SEM II Gaps	0.89	0.37			0.3				0.38		- 1		0.29		0.2								8									-	_		_
Industrial Management	-			_	District Co.	-	2					1000000		6.11	0.2				_	_		-		-	_			-	_		200				
SEM Targets	1.85	L56			3	5	c	4	28	2		5	1.86		3																				
SEM I Hornall																					l		1					1							
Assamments		1000		1	100.00		- 9	-	1000		-	100	40000								l														
SEH I Liapa	1.85	-		_	3	- 6	-	_	28	2		2	1.86	-	- 1	-				-	0		-	-				-	-		-	-			
	19	160			2.5	2	2	2	2.78	2		2	1.40	1	1																	l			
Lional-time Constitutes	10000	Part Control		-	Resident .		2010	Samuel S		Section 2		No. 160	Section 2	- Constant	MANUA.				-	-		-	-	-			-		-			-		_	
SEM L SEMII	176	14:1			17		11	1:0	N ORI	733		1 (4	шп	HIEL	11.11						l		1												
Gap Overall	0.84	0.25			8.8		0.3	0.48	0.39	0.41	- 5	6.28	0.87	0.17	0.2		_	_					9			_	_				200		_	_	_
7					-			Marce		-			-	-						- 1		1	1												
_	F101		I		1	Lance					PIM							_		-	_		-				_				-	_			

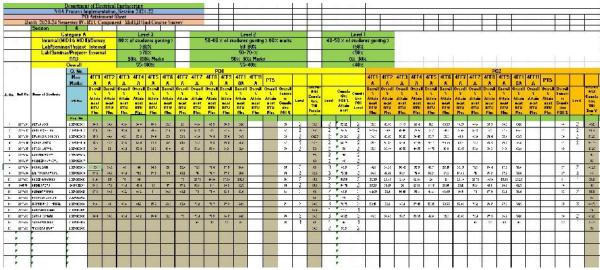
PO / PSO Attainment: Analysis, B.Tech. (Electrical Engineering), Session 2021-22 (Batch 2020-24) (till II sem)

			Process In	alemen	tation.	Sessio		-22					- 9			5			(6 G																		
_			PC	Artem	nent S	tord								- 3					1							_	- 3					-					
	Ha	rich 2020-24 Sem	ester III- I	ELL Co	nipomer	# Mid	LATE:	ed Comm	se Sun	rev			- 1	- 3												3	- 30				5	8 8				is i	1
		Section			30-00	- 73	100	100	-222	19.77			- 3						(S) (S)		- 01	1		19	4		- 33				8	19 3				8 7	9
2.5			stegory A	ASSET	11	200		vel 3			6	all the last	- 107		rel 2	St. Walter	- 16		16 5	117		Level		100	li li												
\neg		Internal [MI				00%		with yo	Aliney >			50-60	Zolst			y > 00%	maks	1		40-	50 × ol			ig)													
		LabiSemina				-	78	A004						50-	80%							₹50%															
- 03	11	Lab/Semina		Falent	1			10X			1				70-x				(i) -7/			47092															
			RTU			5		0x Mar	ks				- 5		K Mad	is						02-300	4														
- 83			Hoerall			-	Title-	THE STREET	Atten			- 1	40.4	No.	44 FX	10.						4489			1							2					
			Q. No.	<u> </u>	N. Y		(100 m)		<u> </u>		100	Р	01						3										8		P	02					
			Narks:	3EE I	3EE2	3EE3	3EE4	3€E5	3EE5	3EET	3EE8	3EE9	SEFT.	l'noje ec	Semin	PT5							3EE1	3EE2	3EE3	SEE4	3EE5	3EE6	3EE7	3€EB	3EE9	3FF1 0	Proje er	Siemi Dat	PTS		
			6	Descri	Our.	Come	Come	Descri	O.u.	Com.	Come	David	Duese			Come	Urera		Uvera				O.u.	Come	Deur	Danie	O.z.	Come	Danie	Deute	O.	Our a		Deepa	Our.	Uvera	
н.	14	Henry of Streetery		II ×	II to	llx	12	ll ×	Hoc	ll x	82	12	II to	llx	12	12	ıII.		IIPUI		Compl	Count	ll x	100	12	ll w	li to	II w	12	ll ×	Hipo:	ll v	8.2	ll ×	II no		
	M.	Hear II 3 (4000)	CDE	Attain									Attain				Seme	Louis	Lamel		PULK	atrur	Allain	Artsin	Attain	Attain	Altain		Attein			Altain		Attain		Heme ster	Lowel
				ment	ment DTU	ment DTU	ment		ment DTU	ment	ment NTU	ment HTU	ment	ment	ment	ment DTU	Gumul	Litera	TI	DOING!	Assalo	101	ment DTII	ment	ment	ment ITTU	ment DTU	ment	ment HTU	ment	DTU	meet	ment	ment	ment	Camel	Lunca
				ITU ITUS		111ma	nru	Mus				1905	DTU	ITTU I'llus	Mus	1965	acleo		Preui		Mont	Level	l'ius		1905			1900		TTU		ITTU I'lms	nru	17us	I'lus	ation	
- 60			Bay. No.	1	2000000	-	1 40	1	1 100	Towns or the last	1000000	100	Tonas Cons	annung (1102		PNIV		unc	- 1	1 1		1 100	1000	District of		1100	and the last	Personal Property lies	1	To the last	Contract of	1 70	100	1 100	PM7	-
	arest	5 NO -	- P- 1:11 F	#17	Pi	Int.	+14	5.0	1.4	tst	21.51	41.4	34.5				4	-	45	2	313	- 5	-4.17	1	400	412	24	-55	4.2	2-77	15.07	181	-			- 11	2
		e compositio	Service:	TX.		18.1	745	PLS	22	iki	197F	**						,	D	2	F.	1	#;		FLi	6.	2.4	1	212	72.6	12.15	121	1 '				2
	3140	Marie IBabak		4.99		I.s.	452	8.9	14.19	8	-1	63	16.9				4	-	1.5	5		- 5	-11		44	+19		:541	9.7	D	ILE	16.5				23	5
		2020-120-0	PORCE	+3		13	1121		757	57	17/8	467			-	S 3	4	ž	\$1	2	115	- 2	17.65		112	P6.4		12/6	- 6	27.6		9/7				- (1	2
5	North St	- 7*-, :*A4	Sections.	HE	900	383	41:5	50.7	+4	362	+3.5	21.0	41	- 3		5 0	×	2	c	1	2	1	15.17	1	54.5	7.8	200	•000	24	47	r.g	141				42	
L	X0.5	PROFESSION	140000																84	2		2															
,	20"10"	SUBCRETADA.	14"X80"	Same.	10000				Server.	Same.	3	- 3							0	2	, K	2		8	03	- 3				S	8	30.35					
:	X0:0>	4.55.254	5400000		00000	16.	No.	1.4	624	11	71.64	4.1	e.			9	7	. 6	H	2		2	4.4	7	4.		**		**	6.4	14:5	47.				н	- 2
	SC**D	SET N. METHOR	1410000	772	*:	363	+0.70	41	7.0	(4)	374	XE	773			8 9	*	્ર	0	3	P 11.5	13	14.72		44	7.	51.5	24.0	2.2	3.4	85	17.0				70	3
	A**11.		Per-2008.		100	31	Mid	19.1	ZV	6.7	4175	40-	17.14				41	5	14	9/1		1	.:		0.4	- 10	:-7	1441	10.4	4.11	w.r	*134					3.5
	eran.	HEND	3470000H	+5	36	6167	8.0	45	9.3	3500	(0.0	- 41	- LE		Ь_		K	2	15		Fig "	2	15.0		ik.H	25	XX	126	××	12.15	·LE	115	-	-		4	2
	a test	1949 4-16	· - :- 11 1-	e:	P:	17.0	9.3	34 IS	39.5	-11	1119	e.	E				4	100	25	2		1	13		**	**	4-2	1.	22	1.73	15.19	15	1 '			:>	1 ?
		av	Service:	-	Service .	-		-	H	-		-	N. Sanora		_	1	~	3	22		- 11	- 2		_		-	-	ini	-10		-		-	-		10	3
		WODERSTORE IN			1.	15.1	142	1	P.S	150	TIAT	Co	16.2		_		٦	-6	u		-:3		12.55	_	4.5	714	9-4	18.1	6.	0.0	N9	15+9	\vdash	-		6	1
		TO CONTINUE	Service:	2000		200		-	-	100	-	200			-		V 2.		-hr	7	113	1		-		-					13.15		-	-			- 3
		econica economica	5450000	28		24	50.00 50.00	8.8	20	(8)	4:31	3.3	76.7		-		4	2	C ct	-		-	71	_	xx	g)		64	40.5	75	13.15	121	-	-		6	2
		MR-2551 MAY	1450000	8	3 12	-4	36.00		2 80	-	-010	1616	274000		-			- 2	14.		51.5	2		-	,	- 4		- 24	_	24	.4		-	\vdash	-	-	-
-	acmil:	ME 1 3/	i-c->ib(i)		2						- 4						_		1	-	*			-	-								Н				
_			-		E 35						8 33	-2			_					- 1	,				85 38	-			5			35 55		\blacksquare			<u> </u>
-							1			3 1						1				á																	
		Vir	F	83	77 - 73	1	- 3	2	9		2 6	- 77				3 5			8 3		F				2 3		- 8		8	1	3	100	-				1

PO / PSO Attainment: B.Tech. (Electrical Engineering), Session 2021-22 (Batch 2020-24) (till III sem)

						884						U	Ш	U	130	106	210	33	1024	DU	CHC	U			536						U	B.	U	rn	29
-19	Count					13	14			TJ	13	· U	U	U	14	2.57	10 51	707	TU I	10	12	U	TJ	13	41.0			17	13	13	U	U	_U	10	2.07
Attainment Leve		1 32.3		.11.0	33,2	Lors	U1. 1	O.C.L	00.1	BLENEA.	eur. I			!	D.C.	2.31	- 21	LUA	20.3	6.11	50,3	0	33.3	38.0	41.2)L	44.4	1 00.2	01.0	U1.1				3003	2,01
2 Count		7	12	12	1 6		*	12	a	0	2		0	0					#		4	0	1		1	1	0	3	17	2	0	0	17	4	
Attalement Leve		30000	•0000	100010	30.96	10.54	69.28		21 MI	0.00	B) 311		11200	1	57.14				77.77	1 8	:13:0	1000	10.54	:0146	111111	2015	11 111	23400	V 183	15:00	-		10000	2143	
Aktoliment Leve					-		-		0.00			_		ė –	(CENTRAL PROPERTY			_		_	-				-	-					_	_			
7 Crimit		32	12	12		131	16	177	in	1	12	100	11	111	H		16		6		12	n	gi	13	1	14	4	10	n	17	- 8	11	300	17	
Aktoliment Leve		10.00	930.00	100.00	ine ne	100 00	non an	100.00	M 82	7 81	97 31	-			100 00		77.78		48 48		MIN OR	1000	190 90	100.00	6973	100.00	12.12	84.62	24.67	49.41		7/0	100	45.71	1
7 1		-	-			COLUMN TO SERVICE SERV		-			,	_	_									_	-								_	_			-
Attamment Level 1 Carnot		n		100	0	n	100		9	10	4	970	n		0				4		Section	à	0	n	1	100			1 >	1	0	0	R.	9	
Atlamment Leve	1	0.40	DJDD	8.08	4.04	0.00	0.00	200	0.15	0.00	0.00				0.90		8.22		4.H		0.00	-	0.00	0.00	4.54	0.00	0.00	8.15	4.5	B.08	-			0.14	
1×	<u> </u>	0.40	DOSD	8.08	4.04	0.40	LOGIE	8.09	0.15	0.92	OODE	_			0.60		BALL		4.01		DOOR		0.60	0,40	4.51	8.08	0.91	B. 13	4.62	8.05	_		_	0.14	
Attamment 129tudents		3333			30 40	10 54	168.29		20 mi	0.00	6.00				SCH				22.22		33:0		10.54	:0146	111111	57.75	1E-101	23.00	210	15:00				2143	
gelbng legel (1)				3										7															100						
Target Achieved		ND	YES	YF3	NO	YES	YES	YF3	NIT	ND	MU	YF3	YES	YFS	ND		MAT .	0.0	ND .		- INU	YF9	WES	NO	NU.	MIT	ND	ND	III	MIT	YES	YES	YES	MIT	
PUIPSU	PUT	P1 12	PULL	PIM	PIP	PUG	HILL	PIRE	PHE	PLOID	PI DO	2002	122.0	Pag	POT	19	- 2	300	6				20 1					35		- 3					
SLM B Largets				1.16			1							2.16				-												1					
Mid Leon I	2.70		LIBROR.	0.5250.0			100	90500000	U1500A		MANDER	150000500	1000300					100												1					
Att airements	1		125.00	100		Hair	Bres		10,000		Charles .		Name of																1						
Mid (Corps	0.23	N 37	11.54	0.36	0.43	0.33	0.21	0.06	0.32	0.58	11.24	0.52	0.52	145	I IR														1	1	1				
Mid Tenn B	1.38	1.19	0.92	0.68	18.0	0.58	0.89	1.99	0.91	1.1	1.55	1.13	0.93	0.72	0.53															1					
Atlanments Mid II Gags	0.43	0.63	0.51	0.48	0.4	0.42	0.41	0.19	0.35	0.25	0.18	0.44	0.57	145	1.18	_	2 3		-	_			-	-		_	_	_		2	_	-			
End Course	100000000000000000000000000000000000000			10000					CONTRACTOR OF	1111111111111111	200	0.44	2000		-						2									100		_			
Staves	2.35	1.75	0.35	0.65	UL 78	0.48	0.64	30	0.12	11.31	0.88	0.52	0.55	0.72	0.55																				
States Gaps	0.08	0.57		0.51	0.43	0.54	0.36		0.84		B.44	1.05	0.9	1.45			3 8	- 4				14							7	10 0		- 3			7
RTU Attainmen			0.95		0.87	0.92	0.97		1.18	1.28	1.28	1.44	0.85	0.84							-			_	-	_			-		-				
RTU Gaps Sen II	2.07	0.28		0.35		0.08	8.03					0.13		0.72			8 4		_	-			_	-		-					-	-			_
SEM II Gaps	0.34					0.36																													
SEM I Taggets	1.48					1.11	2.2	0.22		3				1.85		-	N 2	_	_	_			_	_	-	-	_		+	0.00	-				
SDM # Ownell	1216	Lan	Eur	-	1.00	- Litt	22		1.00	- 0	Lua	1.00	1.61	1.00	121	_	00 19	_		_		_	_	_	-	_			-	-	-	_		\vdash	-
Acrainments				- 3																											1				
SI M Blings	1.48	7.34	2.07	1	1126	111	77		116	- 3	2.09	1.00	180	116	121							1								1	1				
28 M I Laugets						1.2%								1160				- 0				1						1		1					
Illa end I I for all			The state of				1	and the same	10000		and the last of	THE REAL PROPERTY.	1000000									1					_	-8	1						1
Attainments			10-16	1													3 6								1 3				10	8 6	1				
SEM Caps	2.07	181	177	1910	1	126	127	2.4	146	157	158	2	2:02	167	155																				
SFM II	1.39	_				1.12	100000					_		7	_		4												7					5	
Completere	1.33	F00	1.12	1.00	1.20	1. 62	F 49	2.23	1.20	1.00	1.99	1.54	103	10	£31														1	1					
Cumuladue SE			Since Since	anni.				1000	Same.			Lane of the lane	Sec. 10				12 12				-								-	31 3				0	1
IL SEM IL III	2.07	1.77	10.65	0.61	U. CI	U.64	0.05	1.95	0.70	1.22	100	0.96	U. (6	0.72	0.53			ı				I			1	I			1	1	1		l l	1	1

PO / PSO Attainment: Analysis, B.Tech. (Electrical Engineering), Session 2021-22 (Batch 2020-24) (till III sem)



PO / PSO Attainment: B.Tech. (Electrical Engineering), Session 2021-22 (Batch 2020-24) (till IV sem)

×	Total			1049						885		845		0	807		1024	33	1012		553		603		502		15	826	886			0	0	677	ı
	Everage Surrage	12		12	12	TI TI	11	12	13	13	13	13	0	0	13	7 38	10	10	10	110	12	12		12	12	12	12	13	10	12	13	H.	U	52.1	4
Amalameni Level	eviring-	00.5	HEALINA	W.E. W.	761.9	an a	963.00	-qui	DK7 (N	nn I	and the same	- IKS			ne t	2.30	200.0	BEZELLE:	ar, a	Seatte	70.1	j. An z	Fant 25	(Laux	Beatter	Baddin.	Parents.	Bunte	Strong.	Teal Fo	PEX.			SIE I	ł
3 Count		12	U	12	- 18		Z		0.00		4.1	7	- 0			100	4		b		2	U		6	10	100	U	. 0	- 15	1	7	P.o.	100	1	4
Attainment Level		M0.40	0.00	M0.40	58,00	81.82	IR NI	0,00	0.00	46.15	38.27	23.04			34.46		22.22		27.78		16.67	0.84	98.13	90.60	8.33	98.33	0.00	0.40	46.85	30.77	23.08			7.69	1
Accalement Level		-	-						-												-			101000			-	-		-					t
2 Count		12	1	12	11	11	7		110	3H	12	H	-0		12		15		- 16		-11	6	80		8	В	2	- 11	11	12	- 11	- 11	300		4
Attainment Level		10.00	58.93	M0.40	91.87	800,00	83.86	61.67	84.62	84.82	52.51	84.82			12.11	4	14.61		88.89		91.67	50.00	49.49	46,47	75,40	75,00	10.87	84,82	86,82	92.31	86.62			85.23	1
Accalement Level									-																										t
I Count		D	5	D	4		4	7	2	2	24	2	0	4	1	4	2		2		4	6	2	- 4	3	3	10	2	2	40-	2	- 00	400	4	4
Attemment Level		0.00	0.42	0.00	0.08	nan	0.38	0.58	0.65	0.15	BOR	0.15			8.08	4	0.11		8.11		d na	0.50	D 17	0.23	0.25	0.25	0.83	15	15	0.68	4 6			0.31	1
Attainment					2								0	(4-3)																				-	t
(%Students		10.00	0.48	M0 40	SMAD	M 62	19.98	D dB	₩.dn	40.15	38 27	50 100			78 46	4	22 22		27 70		18.67	11 ≥	50 53	5040	0 20	50 53	8 48	0.00	46 E	38 77	22.03			7.69	4
gerding local 1) Larect Arbitracid		YES	ND	YES	ND	YES	NO	110	МО	997	903	887	VEC	VEC	100		107		NO		MC	NO.	ND	NO.	un	ND.	ND.	ND.	ND.	ND	NO	YES	VEC	мо	4
The second second				-	2 1			m,		-	-	-	12.3	100	-	1	-		140		110	1	1	1	1	1	1	1	180	- AL	m	160	100	-	t
PUNPSU Altainn	Pull										PUII									9	36. 3	9	8 8	å - :	3 1	8)	89	88							1
	2.89		2.45					2.53																									\perp	\leftarrow	1
	2.33	154	1.36	154	2 12	1:11	1.55	1 17	2:30	2 15	146	106	0.05	0 46	0.45														-					1	١
Mid I Gaps	0.55	8.87	L09	9.88	0.38	0.34	0.78	0.51	0.42	0.38	0.84	0.6	0.96	0.51	0.51		- 3			1.									3.5	-	- 1	- 3	\perp	_	4
Mid Tenn II Accal						1.31				2.15		1.88		0.46						_										-	-		\vdash	\leftarrow	4
Mid # Isiaps	H tx							11:54	II 42		61.04	HH		0.00															1				1 /	1	ı
	274	1.61	L57	0.31		144	2.33	10	1.87	1.65		0.82	0.6	0.46	0.45	_													\vdash	-	_		\vdash	\leftarrow	4
Bursey Gaps	0.15	0.8	88.8	1.61	1.87	0.81	0	0.84	0.33	8.34	0.83	1.64	1.21	0.91	0.91	-		_	_	-	_	_					_		-	-	-	_	\vdash	-	4
HTU Gans	0.08	0.47		7.02	2 4.1	1 183	BH	125	214	2 .21	2 184	270	11 206	0.50	HEEL	_			_	-									-	-	_	_	\vdash	\leftarrow	4
Sem IV Accolored				0.0	4.00	1.27	1.80	1.0	2.15	1.95	0.20	1.51	0.02	0.46	0.00	_	-	_		-		_	_	_			_	_	-	_	-		-	-	+
SEM N/ Gaps	0.59					0.90		8.50				0.95			0.91																			ĺ	ı
	2.41							2.17							LTP		-		_										-	\vdash			\vdash	-	ł
SEM # I DIECE AN			Lilo	1. 10	1.21	-	- 1	2.11	1.20	1.00	1.00	1.01	Lilo	411	611												a .							ĺ	ı
SEM III Gaps			1.43	1.16	121	1	1	2.17	1.28	1.38	133	157	145	2.17	177		- 1										-		7. 7				-		t
SDM # Tangets	1.40	134	107	1		1.11			1.05				1, 01				-												3 3		-		-		t
SEM I Dverall At				1000	100000	100	BURNIN		DECEMBER OF THE PARTY OF THE PA	100	100000	F (0.0)	BENERI	William .	10000000	4													l				1 .	1	ı
SEM II Gaps			1.07	1	185	1.11	22		1.05	3	1.03	1.08	1.81	1.85	1.21														100				\vdash		1
Sil M.I. Laugets	7.117	1:11	377	11	1	1.26	127	7.6	1.4li	150	1 5di	7	2.82	187	1.55																			$\overline{}$	T
SEM Overall Akt				100		-	1000000	-		10000			1000000	TEST	Total In	1													1				!	1	ı
SEM I Gaps					-10		1.27			1.57	1.58	2	2.02	1.67	1.55	- 8				8			3						15 8		- 0				Ι
SILM IV Consulati											150				141														8 8		- 1			3	I
Cumulative SEM								1.95															7		-						1 1				I
Gap Overall	0.02	0.37	0.3	0.45	0.01	0.14	0.53	0.42	0.01	0.17	0.15	0.28	102	1.31	1.02																				T
								Mapp.	шк									ı											1			1	1 7	1	1

PO / PSO Attainment: Analysis, B.Tech. (Electrical Engineering), Session 2021-22 (Batch 2020-24) (till IV sem)